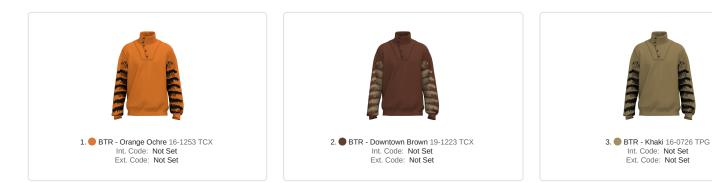


Retro Sweater - BTR AM375

Name	Retro Sweater - BTR AM375
Style No.	872346_STR
Description	Button up Sweater
Division	AM 375 - FA2024
Category	Unisex/Non-Gendered
Season	FA2024
Year	2024-2025
Size Scale	L -Sample size
	XXS XS S M L XL XXL 3XL 4XL
Factory	Pt. Pancaprima Ekabrothers Garment Factory
COO	Vietnam
Main Fabric	Cotton French Terry
New/Carryover	New Style
Style Status	In Development
Sample Development Status	Pre Production Sample
MSRP	150
Wholesale Cost	75
FOB (Target Cost)	28.83
Target Margin (%)	50
Leadtime	180 Days
MOQ	1000piece/style; 300piece/color
AM 375 Team # - Fall 2024	Be The Ram (BTR)
Created by/Author	12/11/2024
	Morgan Crane
	Moc01@colostate.edu









Ram horn sweater_Colorway 2_0-1 1. BTR - Orange Ochre Custom Code: 16-1253 TCX



Ram horn sweater_Colorway 2_1-1

1. • BTR - Orange Ochre Custom Code: 16-1253 TCX





Ram horn sweater_Colorway 1_0-1 2. • BTR - Downtown Brown Custom Code: 19-1223 TCX



Ram horn sweater_Colorway 1_1-1
BTR - Downtown Brown Custom Code: 19-1223 TCX

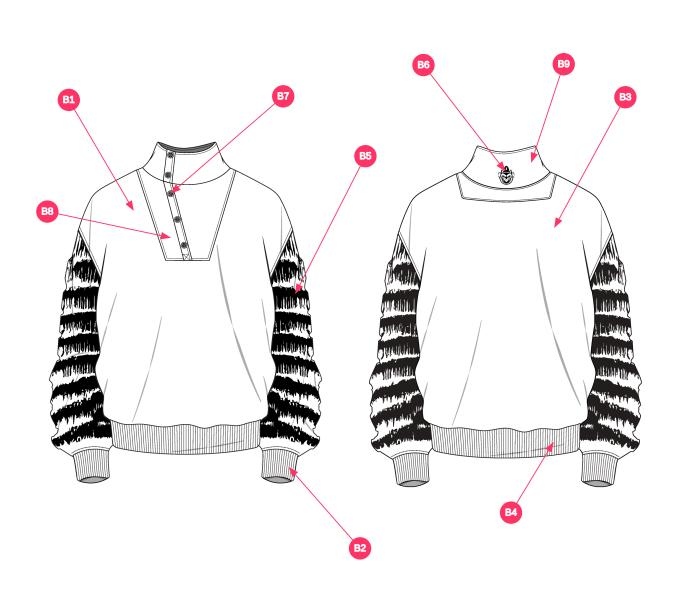




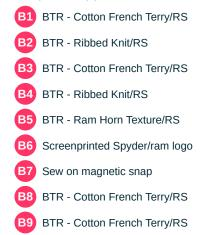
Ram horn sweater_Colorway A_3-1 (Copy) 3. BTR - Khaki Custom Code: 16-0726 TPG



Ram horn sweater_Colorway A_2-1 3.
BTR - Khaki Custom Code: 16-0726 TPG



Components (9)

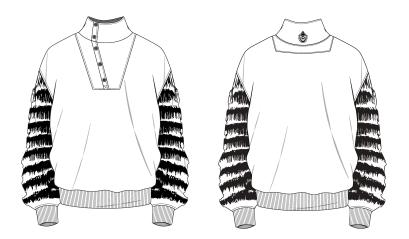


RettroSweater-1 (Copy)



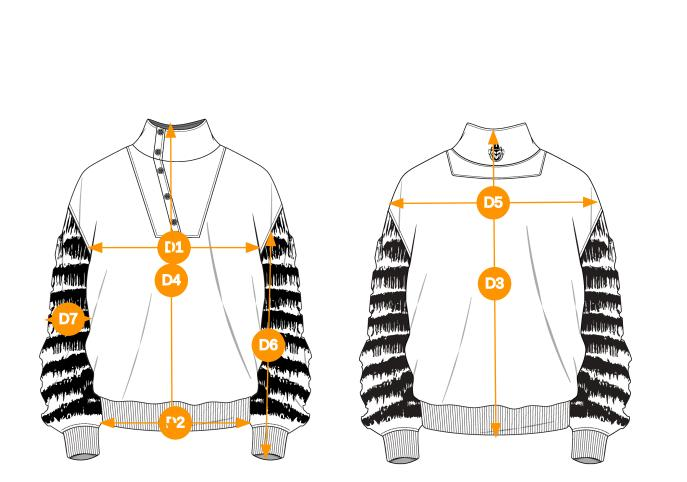


RetroSweaterCallout-1



RettroSweater-1 (Copy)





Points of measure (7)



RettroSweater-1 (Copy) (Copy)





BOULDER, CO USA

MADE IN VIETNAM MED

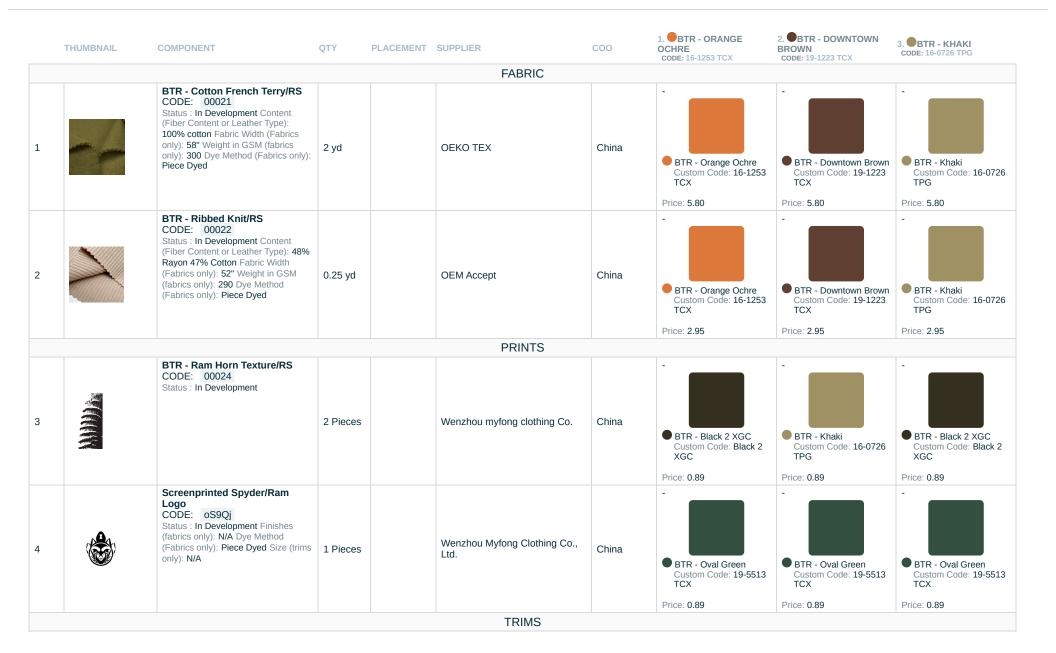
Care instructions here. Care instructions here. Care instructions here. Care instructions here. Care instructions here.

Spyder Label-1





AM 375 - FA2024, Unisex/Non-Gendered, FA2024, 2024-2025







THUMBNAIL		COMPONENT	QTY	PLACEMENT	SUPPLIER	соо	1. BTR - ORANGE OCHRE CODE: 16-1253 TCX	2. BTR - DOWNTOWN BROWN CODE: 19-1223 TCX	3. BTR - KHAKI CODE: 16-0726 TPG
5		Sew On Magnetic Snap CODE: IbtRe Status : In Development Content (Fiber Content or Leather Type): Magnet Finishes (fabrics only): Antique Brass Dye Method (Fabrics only): Piece Dyed Size (trims only): 0.75	5 Pieces			China	Antique Brass - grace Custom Code: 17-1028 TPG Price: 0.41	- Antique Brass - grace Custom Code: 17-1028 TPG Price: 0.41	Antique Brass - grace Custom Code: 17-1028 TPG Price: 0.41
6		BTR - Supply Thread CODE: 2NiIB Status : In Development Content (Fiber Content or Leather Type): polyester Finishes (fabrics only): N/A Dye Method (Fabrics only): Piece Dyed Size (trims only): TEX 70	1 yd			USA	DTM Price: 0.30	DTM Price: 0.30	DTM Price: 0.30
					LABELS				
7	SPUDER MINIMUM MINIMUM MINIMUM	Spyder Size & Care Label - Blasingame FA24 CODE: hBLFE Status : In Development Content (Fiber Content or Leather Type): PVC Finishes (fabrics only): Matte Dye Method (Fabrics only): N/A Size (trims only): 3" x 3.5"	1 Pieces		Factory Sourced	TBD	- White - Blasingame FA24 Custom Code: 11-0105 TPG Price: 0.10	- White - Blasingame FA24 Custom Code: 11-0105 TPG Price: 0.10	- White - Blasingame FA24 Custom Code: 11-0105 TPG Price: 0.10
8		BTR - Care Label CODE: 00039 Status : In Development	1 Pieces		Shanghai Rongxin Garment Accessories Co.	China	- BTR - Cloud Cream Custom Code: 12-0804 TPG Price: 0.06	- BTR - Cloud Cream Custom Code: 12-0804 TPG Price: 0.06	- BTR - Cloud Cream Custom Code: 12-0804 TPG Price: 0.06
					PACKAGING				



	THUMBNAIL	COMPONENT	QTY	PLACEMENT	SUPPLIER	C00	1. BTR - ORANGE OCHRE CODE: 16-1253 TCX	2. BTR - DOWNTOWN BROWN CODE: 19-1223 TCX	3. OBTR - KHAKI CODE: 16-0726 TPG
9		BTR - Biodegradable Plastic Packaging CODE: 00035 Status : In Development	1 Pieces	JCBasic Garment Accessories (Shanghai) Co.		China	- BTR - Black 2 XGC Custom Code: Black 2 XGC Price: 0.08	- BTR - Black 2 XGC Custom Code: Black 2 XGC Price: 0.08	BTR - Black 2 XGC Custom Code: Black 2 XGC Price: 0.08
10		BTR - Hang Tag CODE: 00038 Status : In Development Size (trims only): 3X4 in	1 Pieces		Guangzhou Honyun Apparel Accessories Co.	China	- BTR - Cloud Cream Custom Code: 12-0804 TPG Price: 0.10	- BTR - Cloud Cream Custom Code: 12-0804 TPG Price: 0.10	- BTR - Cloud Cream Custom Code: 12-0804 TPG Price: 0.10
		Components 10					Total 17.698	Total 17.698	Total 17.698



Sample Size: L

POINT OF MEASURE	CODE	HOW TO MEASURE	CRITICAL	TYPE	TOLERANCE	XXS	XS	S	М	L	XL	XXL	3XL	4XL
CF LENGTH	1	FROM HPS TO HEM	true	Full	1/2 in	0 in	0 in	0 in	0 in	27 in	0 in	0 in	0 in	0 in
CB LENGTH	2	NECK SEAM TO HEM	true	Full	1/2 in	0 in	0 in	0 in	0 in	27 in	0 in	0 in	0 in	0 in
CHEST WIDTH (knit)	3	Measure from edge of the garment/side seam to edge of garment/side seam straight across garment at a point 1" below armhole	true	Half	1/2 in	0 in	0 in	0 in	0 in	22 in	0 in	0 in	0 in	0 in
NECK OPENING	4	SEAM TO SEAM	false	Full	1/4 in	0 in	0 in	0 in	0 in	5 1/2 in	0 in	0 in	0 in	0 in
ACROSS CHEST	5	5" DOWN FROM HPS	false	Full	1/2 in	0 in	0 in	0 in	0 in	17 in	0 in	0 in	0 in	0 in
BOTTOM OPENING (knit top)	6	STRAIGHT ACROSS HEM	true	Full	1/2 in	0 in	0 in	0 in	0 in	45 in	0 in	0 in	0 in	0 in
SLEEVE LENGTH (knit)	7	Measure from top of shoulder joining seam/edge to bottom of armhole, following contour of armhole.	true	Full	1/2 in	0 in	0 in	0 in	0 in	25 in	0 in	0 in	0 in	0 in
MUSCLE WIDTH	8	measure from inner sleeve edge/seam to outer sleeve edge/fold at a point 1 inch below armhole and parallel to sleeve opening	true	Half	1/4 in	0 in	0 in	0 in	0 in	4 1/2 in	0 in	0 in	0 in	0 in
SLEEVE OPENING WIDTH	9	measure from inner sleeve edge/seam to outer sleeve edge/fold straight across bottom edge of sleeve opening	false	Full	1/8 in	0 in	0 in	0 in	0 in	6 1/2 in	0 in	0 in	0 in	0 in
NECK WIDTH, COLLAR	10	Measure straight across back neck from neck-shoulder joining seam to neck- shoulder hoining seam or natural shoulder line if no seam. This measurement is taken with back of garment faceup.	true	Full	1/8 in	0 in	0 in	0 in	0 in	16 1/4 in	0 in	0 in	0 in	0 in
COLLAR DPETH (knit)	11	Measure from neck edge/seam/fold to neck edge/seam/fold along top opening edge in a fully extended position. Garment should be positioned with one shoulder on top of the other and with front and back neck edges meeting.	true	Full	1/8 in	0 in	0 in	0 in	0 in	5 1/2 in	0 in	0 in	0 in	0 in
SIDE LENGTH	12	Measure from bottom of armhole straight down to bottom of garment along side of garment. Do not follow the natural curve of the garment's side seam.	true	Full	1/4 in	0 in	0 in	0 in	0 in	14 1/4 in	0 in	0 in	0 in	0 in



Sample Size: L

POINT OF MEASURE	CODE	HOW TO MEASURE	CRITICAL	TYPE	TOLERANCE	XXS	XS	S	М	L	XL	XXL	3XL	4XL
CF LENGTH	1	FROM HPS TO HEM	true	Full	1/2 in	27 in	27 in	27 in	27 in	27 in	27 in	27 in	27 in	27 in
CB LENGTH	2	NECK SEAM TO HEM	true	Full	1/2 in	27 in	27 in	27 in	27 in	27 in	27 in	27 in	27 in	27 in
CHEST WIDTH (knit)	3	Measure from edge of the garment/side seam to edge of garment/side seam straight across garment at a point 1" below armhole	true	Half	1/2 in	22 in	22 in	22 in	22 in	22 in	22 in	22 in	22 in	22 in
NECK OPENING	4	SEAM TO SEAM	false	Full	1/4 in	5 1/2 in	5 1/2 in	5 1/2 in	5 1/2 in	5 1/2 in	5 1/2 in	5 1/2 in	5 1/2 in	5 1/2 in
ACROSS CHEST	5	5" DOWN FROM HPS	false	Full	1/2 in	17 in	17 in	17 in	17 in	17 in	17 in	17 in	17 in	17 in
BOTTOM OPENING (knit top)	6	STRAIGHT ACROSS HEM	true	Full	1/2 in	45 in	45 in	45 in	45 in	45 in	45 in	45 in	45 in	45 in
SLEEVE LENGTH (knit)	7	Measure from top of shoulder joining seam/edge to bottom of armhole, following contour of armhole.	true	Full	1/2 in	25 in	25 in	25 in	25 in	25 in	25 in	25 in	25 in	25 in
MUSCLE WIDTH	8	measure from inner sleeve edge/seam to outer sleeve edge/fold at a point 1 inch below armhole and parallel to sleeve opening	true	Half	1/4 in	4 1/2 in	4 1/2 in	4 1/2 in	4 1/2 in	4 1/2 in	4 1/2 in	4 1/2 in	4 1/2 in	4 1/2 in
SLEEVE OPENING WIDTH	9	measure from inner sleeve edge/seam to outer sleeve edge/fold straight across bottom edge of sleeve opening	false	Full	1/8 in	6 1/2 in	6 1/2 in	6 1/2 in	6 1/2 in	6 1/2 in	6 1/2 in	6 1/2 in	6 1/2 in	6 1/2 in
NECK WIDTH, COLLAR	10	Measure straight across back neck from neck-shoulder joining seam to neck-shoulder hoining seam or natural shoulder line if no seam. This measurement is taken with back of garment faceup.	true	Full	1/8 in	16 1/4 in	16 1/4 in	16 1/4 in	16 1/4 in	16 1/4 in	16 1/4 in	16 1/4 in	16 1/4 in	16 1/4 in
COLLAR DPETH (knit)	11	Measure from neck edge/seam/fold to neck edge/seam/fold along top opening edge in a fully extended position. Garment should be positioned with one shoulder on top of the other and with front and back neck edges meeting.	true	Full	1/8 in	5 1/2 in	5 1/2 in	5 1/2 in	5 1/2 in	5 1/2 in	5 1/2 in	5 1/2 in	5 1/2 in	5 1/2 in
SIDE LENGTH	12	Measure from bottom of armhole straight down to bottom of garment along side of garment. Do not follow the natural curve of the garment's side seam.	true	Full	1/4 in	14 1/4 in	14 1/4 in	14 1/4 in	14 1/4 in	14 1/4 in	14 1/4 in	14 1/4 in	14 1/4 in	14 1/4 in