

Rugged Edge Pants - BTR AM375

Name Rugged Edge Pants - BTR AM375

Style No. 375648_PTS

Description Convertible flannel/khaki pants

Division AM 375 - SP2024

Category Unisex/Non-Gendered

Season FA2024

Year 2024-2025

Size Scale -Sample size

XXXS XXS XS S M L XL 1X 2X 3X

4X

Factory TBD COO Vietnam

Main Fabric Duck Canvas
Style Status In Development

 MSRP
 150

 Wholesale Cost
 75

 FOB (Target Cost)
 30.33

 Target Margin (%)
 50

Leadtime 180 Days

MOQ 1000piece/style; 300piece/color

AM 375 Team # - Fall

2024

Created by/Author 12/11/2024

Morgan Crane

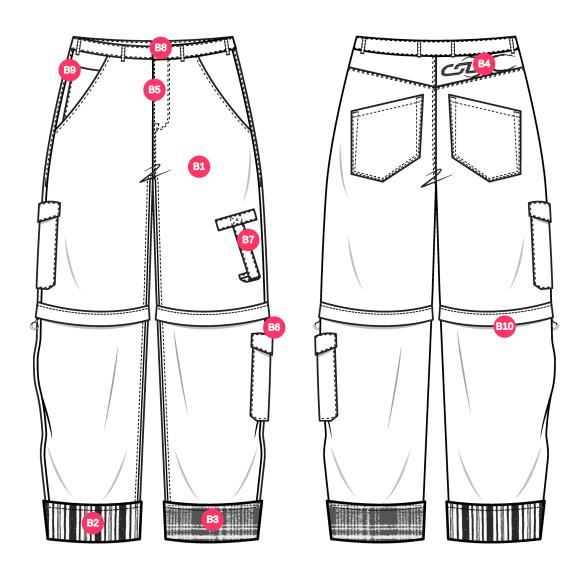
Moc01@colostate.edu

Be The Ram (BTR)





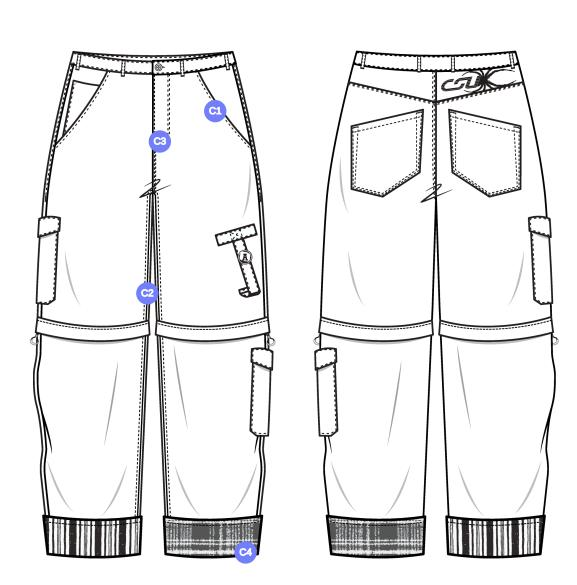




Components (10)

- B1 BTR Duck Canvas/REP
- B2 BTR Corduroy/REP/CWJ
- B3 BTR Flannel
- B4 BTR CSUxSpyder Scanned/GDJ/REP
- B5 BTR Zipper/REP
- B6 BTR Zipper Pull
- B7 BTR Pin/REP/CWJ
- B8 BTR Button/REP
- B9 BTR Pant Rivets/REP
- B10 BTR Pant Zipper

REP BW flat-1



Construction Details (4)

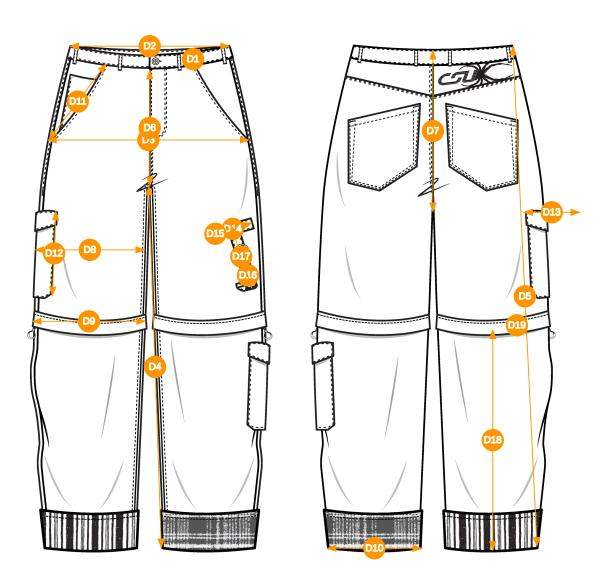
C1 Top stitching

C2 FLAT FELLED SEAM

C3 1/8" Zig Zag Stitch

C4 Cuff Press





Points of measure (19)

- D1 Waistband Depth
- D2 Waistband Width Circumference (woven)
- D3 Hip Seat Width Circumference (woven pant)
- D4 Inseam
- D5 Outseam
- D6 Front Rise
- D7 Back Rise
- D8 Thigh Width Circumference (woven)
- D9 Knee Width Circumference (Woven)
- Leg Opening Width Circumference (Woven)
- Pocket Opening
- Cargo Pocket Length
- Cargo Pocket Width
- D14 Can strap upper length
- Can strap upper width
- D16 Can strap bottom width
- Can strap bottom length
- D18 Leg Zipper
- Leg Zipper Flap

REP BW flat-1 (Copy) (Copy)



CSUxSpyder Scanned-1



hang tag-1



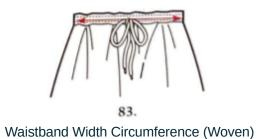
CSUxSpyder CSU-1

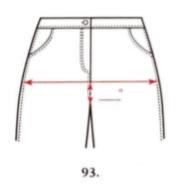
	THUMBNAIL	COMPONENT	QTY PLACEMENT	coo	SUPPLIER	2. BTR - BLACK 2 XGC CODE: BLACK 2 XGC	3. BTR - CLASSIC NAVY BLUE CODE: 19-3832 TCX	4. BTR - KHAKI CODE: 16-0726 TPG
				FA	ABRICS			
1	BTR - Duck Canvas/REP CODE: 00025 Status: In Development Content (Fiber Content or Leather Type): 100% cotton Fabric Width (Fabric only): 57" Weight in GSM (fabrics only): 330		2.5 yd	China	Changshu Lifeng Linen&cotton Weaving Co	BTR - Classic Navy Blue Custom Code: 19-3832 TCX Price: 3.00	BTR - Khaki Custom Code: 16-0726 TPG Price: 3.00	BTR - Black Custom Code: Black 4 C Price: 3.00
2		BTR - Corduroy/REP/CWJ CODE: 00026 Status: In Development Content (Fiber Content or Leather Type): 100% cotton Fabric Width (Fabrics only): 57" Weight in GSM (fabrics only): 330	2 yd	China	Suzhou Meidao Textile Technology Co	BTR - Oval Green Custom Code: 19-5513 TCX Price: 3.50	BTR - Oval Green Custom Code: 19-5513 TCX Price: 3.50	BTR - Oval Green Custom Code: 19-5513 TCX Price: 3.50
3		BTR - Flannel CODE: 00043 Status: In Development Content (Fiber Content or Leather Type): 100% Cotton Fabric Width (Fabrics only): 57" Weight in GSM (fabrics only): 180 Dye Method (Fabrics only): Piece Dyed	2 yd	China	Hebei Hanlin Textile Co.	BTR - Amaranth Purple Custom Code: 19-3536 TCX Price: 1.06	BTR - Amaranth Purple Custom Code: 19-3536 TCX Price: 1.06	BTR - Amaranth Purple Custom Code: 19-3536 TCX Price: 1.06
				٦	TRIMS			
4		BTR - Button/REP CODE: 00032 Status : In Development	1 Pieces	China	Hangzhou Yuming Garment Accessories Co.	BTR - Silver Custom Code: 14-5002 TCX Price: 0.20	BTR - Silver Custom Code: 14-5002 TCX Price: 0.20	BTR - Silver Custom Code: 14-5002 TCX Price: 0.20

	THUMBNAIL	COMPONENT	QTY	PLACEMENT	coo	SUPPLIER	2. OBTR - BLACK 2 XGC CODE: BLACK 2 XGC	3. OBTR - CLASSIC NAVY BLUE CODE: 19-3832 TCX	4. BTR - KHAKI CODE: 16-0726 TPG
5		BTR - Pant Rivets/REP CODE: 0033 Status : In Development	1 Pieces		China	Wenzhou zenith garment accessories co.	BTR - Silver Custom Code: 14-5002 TCX Price: 0.02	BTR - Silver Custom Code: 14-5002 TCX Price: 0.02	BTR - Silver Custom Code: 14-5002 TCX Price: 0.02
6		BTR - Pin/REP/CWJ CODE: 00028 Status : In Development Size (trims only): 25mm	1 Pieces		China	Changsha Newba Crafts Co.	BTR - Silver Custom Code: 14-5002 TCX Price: 0.07	BTR - Silver Custom Code: 14-5002 TCX Price: 0.07	BTR - Silver Custom Code: 14-5002 TCX Price: 0.07
7		BTR - Zipper/REP CODE: 00045 Status : In Development Size (trims only): 120	1 Pieces		China	Zhejiang Dawei Zipper Co.	Not used	Not used	Not used
8		BTR - Pant Zipper CODE: 00030 Status: In Development Size (trims only): #5	2 Pieces		China	Yiwu Chenqi Zipper Co.	BTR - Silver Custom Code: 14-5002 TCX Price: 0.14	BTR - Silver Custom Code: 14-5002 TCX Price: 0.14	BTR - Silver Custom Code: 14-5002 TCX Price: 0.14
9	000	BTR - Zipper Pull CODE: 00031 Status : In Development	2 Pieces		China	Wenzhou Wiko Garments Accessories Co.	BTR - Black Custom Code: Black 4 C Price: 0.10	BTR - Black Custom Code: Black 4 C Price: 0.10	BTR - Black Custom Code: Black 4 C

	THUMBNAIL	COMPONENT	QTY	PLACEMENT	C00	SUPPLIER	2. BTR - BLACK 2 XGC CODE: BLACK 2 XGC	3. BTR - CLASSIC NAVY BLUE CODE: 19-3832 TCX	4. BTR - KHAKI CODE: 16-0726 TPG
10		BTR - Supply Thread CODE: 2NilB Status: In Development Content (Fiber Content or Leather Type): polyester Finishes (fabrics only): N/A Dye Method (Fabrics only): Piece Dyed Size (trims only): TEX 70	2.5 yd		USA		ODTM	- DTM	ODTM
							Price: 0.30	Price: 0.30	Price: 0.30
					LOGO	OS/LABELS			1
11	CALC.	BTR - CSUxSpyder Scanned/GDJ/REP CODE: 00029 Status: In Development	1 Pieces		China				
	3,6						BTR - Black Custom Code: Black 4 C	BTR - Black Custom Code: Black 4 C	BTR - Black Custom Code: Black 4 C
							Price: 0.89	Price: 0.89	Price: 0.89
12		BTR - Care Label CODE: 00039 Status: In Development	1 Pieces		China	Shanghai Rongxin Garment Accessories Co.	BTR - Cloud Cream Custom Code: 12-0804 TPG Price: 0.06	BTR - Cloud Cream Custom Code: 12-0804 TPG Price: 0.06	BTR - Cloud Cream Custom Code: 12-0804 TPG Price: 0.06
					PAC	CKAGING			
13		BTR - Hang Tag CODE: 00038 Status: In Development Size (trims only): 3X4 in	1 Pieces		China	Guangzhou Honyun Apparel Accessories Co.	BTR - Cloud Cream Custom Code: 12-0804 TPG Price: 0.10	BTR - Cloud Cream Custom Code: 12-0804 TPG Price: 0.10	BTR - Cloud Cream Custom Code: 12-0804 TPG Price: 0.10

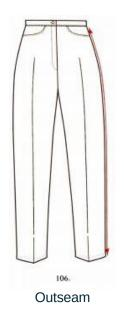
	THUMBNAIL	COMPONENT	QTY	PLACEMENT	COO	SUPPLIER	2. OBTR - BLACK 2 XGC CODE: BLACK 2 XGC	3. OBTR - CLASSIC NAVY BLUE CODE: 19-3832 TCX	4. BTR - KHAKI CODE: 16-0726 TPG
14		BTR - Biodegradable Plastic Packaging CODE: 00035 Status: In Development	1 Pieces		China	JCBasic Garment Accessories (Shanghai) Co.	BTR - Black 2 XGC Custom Code: Black 2 XGC Price: 0.08	BTR - Black 2 XGC Custom Code: Black 2 XGC Price: 0.08	BTR - Black 2 XGC Custom Code: Black 2 XGC Price: 0.08
		Components 14					Total 19.27	Total 19.27	Total 19.27



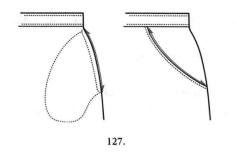


Hip Seat Width Circumference (Woven Pant)









Pocket Opening

Sample Size: L

POINT OF MEASURE	CODE	HOW TO MEASURE	CRITICAL	TYPE	TOLERANCE	XXXS	XXS	XS	S	M	L	XL	1X	2X	3X	4X
Waistband Depth	81	Measure from top of waistband edge straight down to bottom of waistband at waistband joining seam. [Note: If waistband is contoured, indicate measurement change on spec sheet.]	false	Full	0 in	0 in	0 in	0 in	0 in	0 in	1 2/5 in	0 in	0 in	0 in	0 in	0 in
Waistband Width Circumference (woven)	83	Measure from side of bottom band to side of bottom band along center of band, following natural contour of waistband. Reporting half of the circumference measurement.	false	Half	1 in	-1/2 in	-3/4 in	-1 in	-2 in	-3 in	32 in	3 in	3 in	4 in	4 in	4 in
Hip Seat Width Circumference (woven pant)	93	Measure from edge of garment/side seam to edge of garment/side seam at a point up from crotch seam, following contour of waist. Reporting half of the circumference measurement.	true	Half	1 in	-1/2 in	-1 in	-2 in	-2 in	-2 in	18 1/2 in	2 in	3 in	3 in	3 in	3 in
Inseam	105	Measure from crotch joining seam to bottom of leg opening, following inseam/inner fold	true	Half	3/8 in	-1/2 in	-1/2 in	-1/2 in	0 in	0 in	33 in	0 in	1/2 in	0 in	0 in	0 in
Outseam	106	Measure from bottom edge of waistband/seam to bottom of garment along side seam/fold	true	Half	3/8 in	-1/2 in	-1/2 in	-1/2 in	-1/2 in	-1/2 in	45 in	1/2 in	1/2 in	1/2 in	1/2 in	1/2 in
Front Rise	107	Measure from bottom edge of waistband/seam to crotch joining seam, following curve of front rise seam	false	Full	3/8 in	-3/4 in	-3/4 in	-3/4 in	-3/4 in	-3/4 in	11 1/5 in	3/4 in				
Back Rise	108	Measure from bottom edge of waistband/seam to crotch joining seam, following curve of back rise seam.	false	Full	3/8 in	-3/4 in	-3/4 in	-3/4 in	-3/4 in	-3/4 in	15 in	3/4 in	3/4 in	3/4 in	3/4 in	3/4 in
Thigh Width Circumference (woven)	110	Measure from pant leg edge/seam to pant leg edge/seam straight across pant leg @ 1" below crotch and parallel to leg opening. Reporting half of the circumference measurement.	false	Half	1/2 in	-1/2 in	-1/2 in	-1/2 in	-1/2 in	-1/2 in	10 in	1/2 in	1/2 in	1/2 in	1/2 in	1/2 in

Knee Width Circumference (Woven)	112	Measure from pant leg edge/seam to pant leg edge/seam to pant leg edge/seam at a point one-half of inseam and parallel to leg opening. Reporting half of the circumference measurement. (Note 1: If leg opening is asymmetrical, measure to a point that would be parallel to leg opening. Note 2: If pant leg is three-quarter length, indicate point of measure on spec sheet. Note 3: A general knee measurement from crotch seam of misses/women's 14", juniors 13", or large/plus women's sized 15" can be used. Indicate change on spec sheet. Measure children's at one-half inseam minus 1 1/2", and for men's minus 2")	true	Half	3/8 in	-1/2 in	10 in	1/2 in	1/2 in	1/2 in	1/2 in	1/2 in				
Leg Opening Width Circumference (Woven)	114	Measure from pant leg edge/seam to pant edge/seam straight across bottom edge of leg opening. Reporting half of the circumference measurement. (Note: If leg opening is contoured, follow contour and indicate measurement change on spec sheet).	true	Half	1/4 in	-1/2 in	21 in	3/4 in	3/4 in	3/4 in	3/4 in	3/4 in				
Pocket Opening	127	Measure from top of pocket to bottom along edge of pocket opening	true	Full	0 in	0 in	0 in	0 in	0 in	0 in	6 4/5 in	0 in	0 in	0 in	0 in	0 in
Cargo Pocket Length	90-012	Measurement from top of pocket to the bottom edge of pocket.	true	Full	1/8 in	0 in	0 in	0 in	0 in	0 in	5 in	0 in	0 in	0 in	0 in	0 in
Cargo Pocket Width	90-012	Measure from the left edge of pocket horizontally to the right edge of the pocket.	true	Full	1/8 in	0 in	0 in	0 in	0 in	0 in	5 in	0 in	0 in	0 in	0 in	0 in
Can strap upper length	x3eDqP	Edge of top strap to opposite edge of strap	true	Full	1/8 in	0 in	0 in	0 in	0 in	0 in	5 1/2 in	0 in	0 in	0 in	0 in	0 in
Can strap upper width	ToUXX	Edge of top strap, Top to bottom.	true	Full	1/8 in	0 in	0 in	0 in	0 in	0 in	2 in	0 in	0 in	0 in	0 in	0 in
Can strap bottom width	qTrMm	Edge of bottom strap, Top to bottom.	true	Full	1/8 in	0 in	0 in	0 in	0 in	0 in	2 in	0 in	0 in	0 in	0 in	0 in
Can strap bottom length	lmjP9	Edge of bottom strap to opposite edge of strap	true	Full	1/8 in	0 in	0 in	0 in	0 in	0 in	5 4/5 in	0 in	0 in	0 in	0 in	0 in
Leg Zipper	ymomr	Measure From leg opening to zipper	true	Full	1/8 in	0 in	0 in	0 in	0 in	0 in	19 in	0 in	0 in	0 in	0 in	0 in
Leg Zipper Flap	jyBvv	Measure Width from edge to edge of flap	true	Full	1/8 in	0 in	0 in	0 in	0 in	0 in	1 1/2 in	0 in	0 in	0 in	0 in	0 in

Sample Size: L

POINT OF MEASURE	CODE	HOW TO MEASURE	CRITICAL	TYPE	TOLERANCE	XXXS	XXS	XS	S	M	L	XL	1X	2X	3X	4X
Waistband Depth	81	Measure from top of waistband edge straight down to bottom of waistband at waistband joining seam. [Note: If waistband is contoured, indicate measurement change on spec sheet.]	false	Full	0 in	1 2/5 in	1 2/5 in	1 2/5 in	1 2/5 in	1 2/5 in	1 2/5 in	1 2/5 in	1 2/5 in	1 2/5 in	1 2/5 in	1 2/5 in
Waistband Width Circumference (woven)	83	Measure from side of bottom band to side of bottom band along center of band, following natural contour of waistband. Reporting half of the circumference measurement.	false	Half	1 in	24 3/4 in	25 1/4 in	26 in	27 in	29 in	32 in	35 in	38 in	42 in	46 in	50 in
Hip Seat Width Circumference (woven pant)	93	Measure from edge of garment/side seam to edge of garment/side seam at a point up from crotch seam, following contour of waist. Reporting half of the circumference measurement.	true	Half	1 in	11 in	11 1/2 in	12 1/2 in	14 1/2 in	16 1/2 in	18 1/2 in	20 1/2 in	23 1/2 in	26 1/2 in	29 1/2 in	32 1/2 in
Inseam	105	Measure from crotch joining seam to bottom of leg opening, following inseam/inner fold	true	Half	3/8 in	31 1/2 in	32 in	32 1/2 in	33 in	33 in	33 in	33 in	33 1/2 in	33 1/2 in	33 1/2 in	33 1/2 in
Outseam	106	Measure from bottom edge of waistband/seam to bottom of garment along side seam/fold	true	Half	3/8 in	42 1/2 in	43 in	43 1/2 in	44 in	44 1/2 in	45 in	45 1/2 in	46 in	46 1/2 in	47 in	47 1/2 in
Front Rise	107	Measure from bottom edge of waistband/seam to crotch joining seam, following curve of front rise seam	false	Full	3/8 in	7 9/20 in	8 1/5 in	8 19/20 in	9 7/10 in	10 9/20 in	11 1/5 in	11 19/20 in	12 7/10 in	13 9/20 in	14 1/5 in	14 19/20 in
Back Rise	108	Measure from bottom edge of waistband/seam to crotch joining seam, following curve of back rise seam.	false	Full	3/8 in	11 1/4 in	12 in	12 3/4 in	13 1/2 in	14 1/4 in	15 in	15 3/4 in	16 1/2 in	17 1/4 in	18 in	18 3/4 in
Thigh Width Circumference (woven)	110	Measure from pant leg edge/seam to pant leg edge/seam straight across pant leg @ 1" below crotch and parallel to leg opening. Reporting half of the circumference measurement.	false	Half	1/2 in	7 1/2 in	8 in	8 1/2 in	9 in	9 1/2 in	10 in	10 1/2 in	11 in	11 1/2 in	12 in	12 1/2 in

Knee Width Circumference (Woven)	112	Measure from pant leg edge/seam to pant leg edge/seam at a point one-half of inseam and parallel to leg opening. Reporting half of the circumference measurement. (Note 1: If leg opening is asymmetrical, measure to a point that would be parallel to leg opening. Note 2: If pant leg is three-quarter length, indicate point of measure on spec sheet. Note 3: A general knee measurement from crotch seam of misses/women's 14", juniors 13", or large/plus women's sized 15" can be used. Indicate change on spec sheet. Measure children's at one-half inseam minus 1 1/2", and for men's minus 2")	true	Half	3/8 in	7 1/2 in	8 in	8 1/2 in	9 in	9 1/2 in	10 in	10 1/2 in	11 in	11 1/2 in	12 in	12 1/2 in
Leg Opening Width Circumference (Woven)	114	Measure from pant leg edge/seam to pant edge/seam straight across bottom edge of leg opening. Reporting half of the circumference measurement. (Note: If leg opening is contoured, follow contour and indicate measurement change on spec sheet).	true	Half	1/4 in	18 1/2 in	19 in	19 1/2 in	20 in	20 1/2 in	21 in	21 3/4 in	22 1/2 in	23 1/4 in	24 in	24 3/4 in
Pocket Opening	127	Measure from top of pocket to bottom along edge of pocket opening	true	Full	0 in	6 4/5 in	6 4/5 in	6 4/5 in	6 4/5 in	6 4/5 in	6 4/5 in	6 4/5 in	6 4/5 in	6 4/5 in	6 4/5 in	6 4/5 in
Cargo Pocket Length	90-012	Measurement from top of pocket to the bottom edge of pocket.	true	Full	1/8 in	5 in	5 in	5 in	5 in	5 in	5 in	5 in	5 in	5 in	5 in	5 in
Cargo Pocket Width	90-012	Measure from the left edge of pocket horizontally to the right edge of the pocket.	true	Full	1/8 in	5 in	5 in	5 in	5 in	5 in	5 in	5 in	5 in	5 in	5 in	5 in
Can strap upper length	x3eDqP	Edge of top strap to opposite edge of strap	true	Full	1/8 in	5 1/2 in	5 1/2 in	5 1/2 in	5 1/2 in	5 1/2 in						
Can strap upper width	ToUXX	Edge of top strap, Top to bottom.	true	Full	1/8 in	2 in	2 in	2 in	2 in	2 in	2 in	2 in	2 in	2 in	2 in	2 in
Can strap bottom width	qTrMm	Edge of bottom strap, Top to bottom.	true	Full	1/8 in	2 in	2 in	2 in	2 in	2 in	2 in	2 in	2 in	2 in	2 in	2 in
Can strap bottom length	ImjP9	Edge of bottom strap to opposite edge of strap	true	Full	1/8 in	5 4/5 in	5 4/5 in	5 4/5 in	5 4/5 in	5 4/5 in						
Leg Zipper	ymomr	Measure From leg opening to zipper	true	Full	1/8 in	19 in	19 in	19 in	19 in	19 in	19 in	19 in	19 in	19 in	19 in	19 in
Leg Zipper Flap	jyBvv	Measure Width from edge to edge of flap	true	Full	1/8 in	1 1/2 in	1 1/2 in	1 1/2 in	1 1/2 in	1 1/2 in						