

PAY ELEMENT

Earning

Abstract

This document is providing information to create a Earning element in HCM Cloud Payroll

Earning Element

Earning Element represents a **component of employee compensation**, such as basic salary, bonuses, overtime, or allowances.

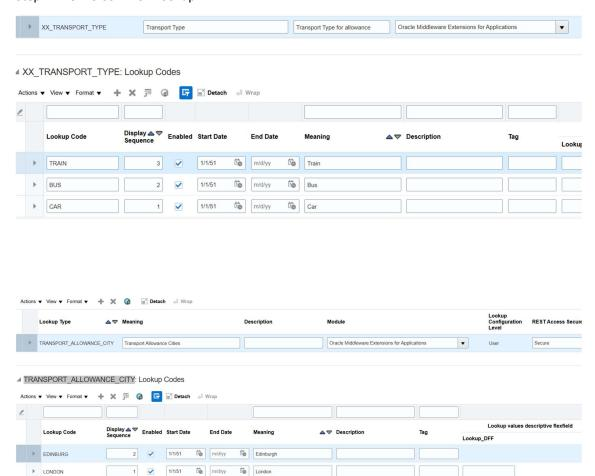
Create Earning Element

_,			
Element Name	Transport Allowance		
Reporting Name	Transport Allowance		
Earning/Deduction	Earning		
Recurring/non-recurring	Non-recurring		
	This earning element add when require, one off element		
What is the latest entry date for	Last Standard Process Date		
this element?			
(Termination Rule)	Since this payment not based on actual termination date(no		
	pro-ration event), so always process till end of pay period		
	when employee leave.		
Taxable?	Yes		
Can it be pro-rated	No		
Will retro apply to this element	No		
Pay Date	Normal Pay Period Date		

Input Value	Data Type	Validation
Transport Type	Character	Lookup
Start Date	Date	
End Date	Date	
Rate	Character	
Purpose	Character	
Allowance City	Character	Lookup (TRANSPORT_ALLOWANCE_CITY)
Hours		
Pay Value	Money	

Eligibility Criteria	Open for all Employees
Costing Account Information	
Balancing Account Information	

Step 1: Define Common Lookup



Step 3: Create Element

Navigation -> My Client Info -> Payroll -> Elements

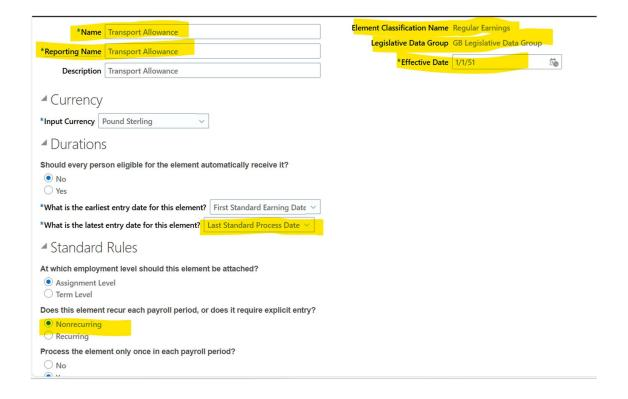
Or

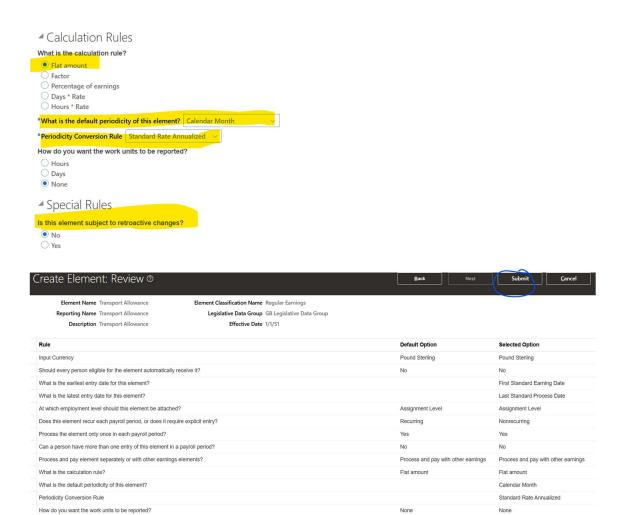
Setup and Maintenance -> Workforce Deployment -> Payroll -> Elements

Create Element



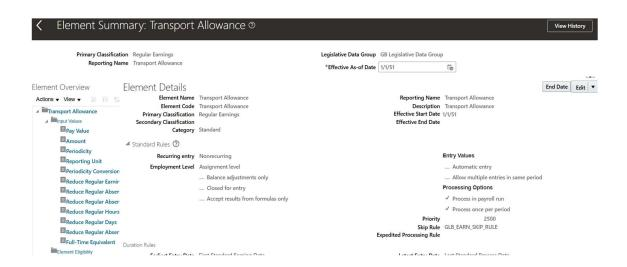






Element has created successfully.

Is this element subject to retroactive changes?



No

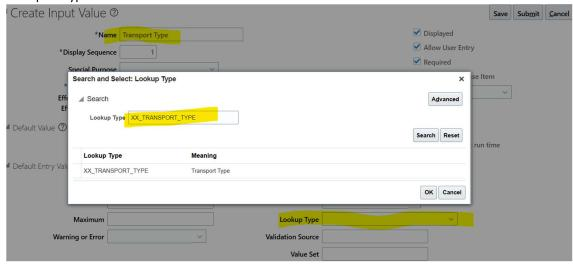
No

Step 4: Default Input values are created with element, need to add other input value as per requirement.




Note: Change effective date as date, when element created.

a. Transport Type



b. Start Date

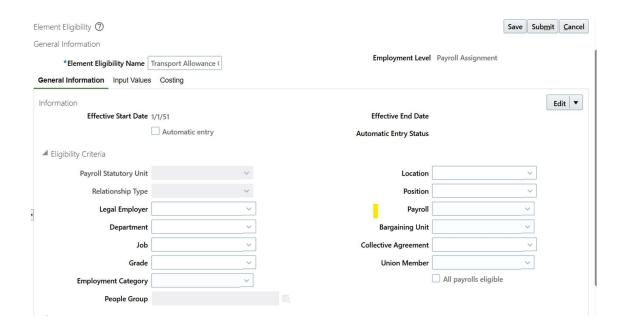


- c. End Date
- d. Purpose
- e. Location

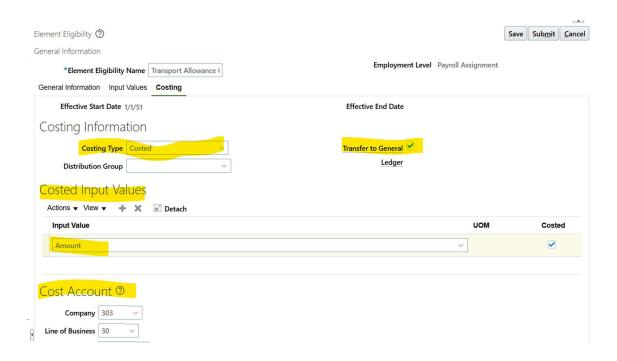
Step 4: Create Element Eligibility



Open for all employees



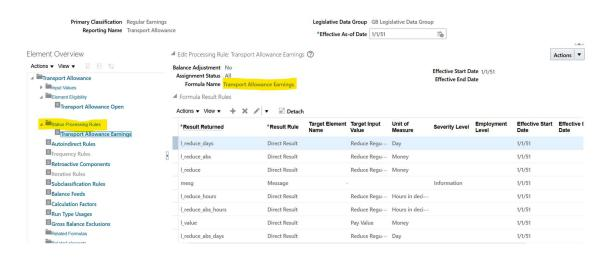
Define Costing



Status Processing Rules

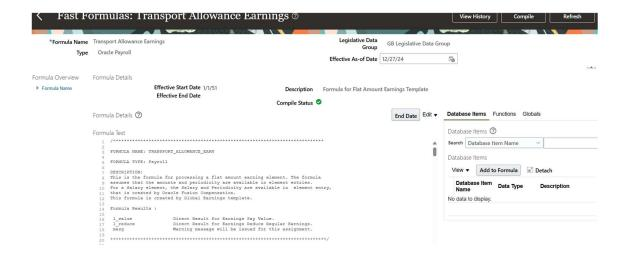
This section contains fast formula name and result rules.

Fast formula automatically gets created when this earning element created, also all results are associated with element input values.



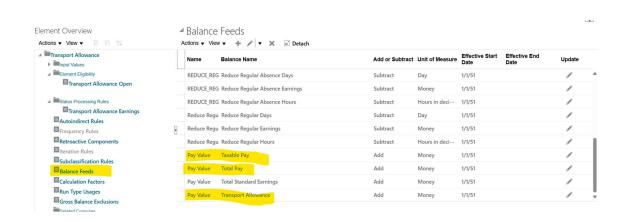
Check Fast formula

Fast Formula Name: Transport Allowance Earnings



Check Balance Feeds

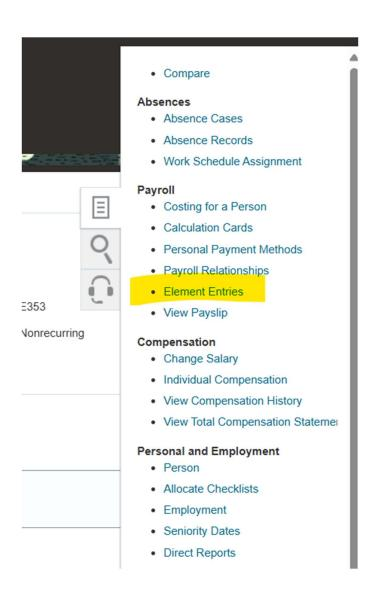
As per requirement, This Earning should be Taxable so this earning element value will added in Taxable Pay balance to calculate Tax.

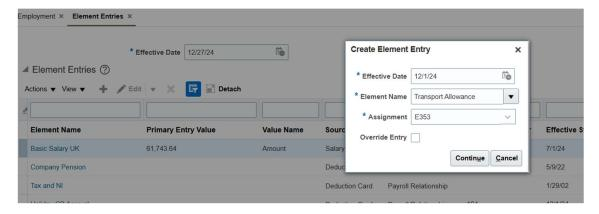


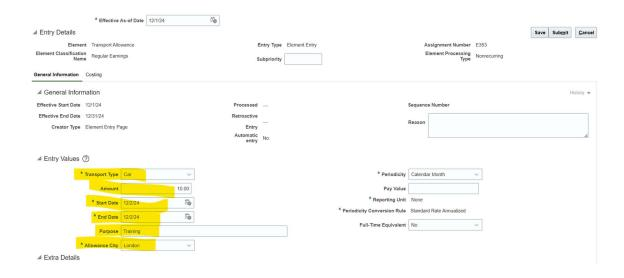
Test this Element

Add this element with Employee

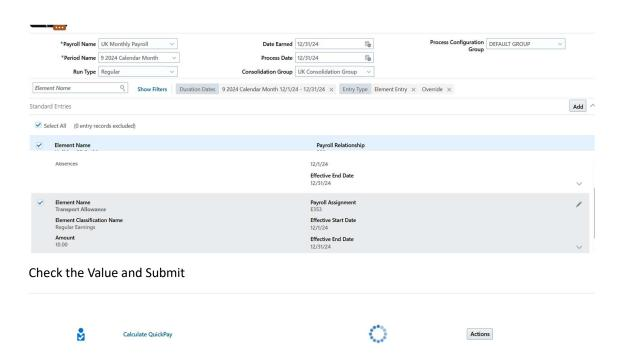
Search Employee ->



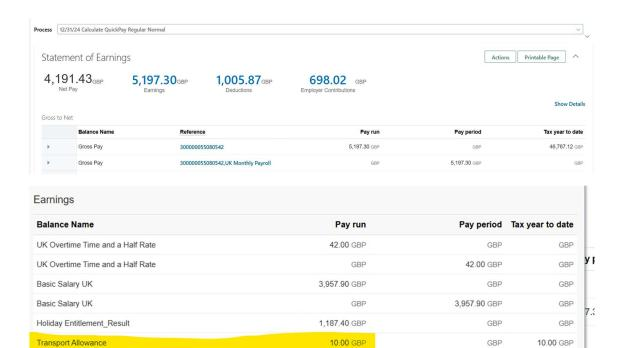




Run Simplified QuickPay (Only QuickPay not Prepayment)



Note: QuickPay can also found from ->View Flows



GBP

10.00 GBP

GBP

View Run Results

Transport Allowance

Actions-> Run Results

