MUSICGYAN

COMPANY BROCHURE





Welcome to MusicGyan, your gateway to mastering music production and sound engineering. This 24-lesson course is designed for aspiring producers, musicians, and sound engineers who want to develop skills in music theory, digital production, mixing, and mastering. Each lesson includes hands-on exercises to reinforce learning.



0000

Contact Us

Saviour Park Mohan Nagar 8076911813 MusicGyan08@gmail.com www.MusicGyan.com





LESSON 1: INTRODUCTION TO MUSIC THEORY

 Understanding notes, scales, and octaves

□ LESSON 2: CHORDS & HARMONY

 How to build chords and progressions






Lesson 3: Rhythm & Time Signatures

Understanding beats, bars, and tempo

EE Lesson 4: Melody & Composition Basics

Writing melodies and constructing hooks





MODULE 2: DIGITAL MUSIC PRODUCTION

Introduction to DAWs (Digital Audio Workstations)

Overview of FL Studio, Ableton, Logic Pro, etc.

More Information


8076911813

MusicGyan



LESSON 6: MIDI WIRTUAL INSTRUMENTS

How to program and record MIDI



Lesson 7: Sampling & Sound Design

 Basics of sampling and synthesizer sound design.

EE Lesson 8: Arrangement & Structure

Building a professional track layout

JOIN OUR CLASS





MIXING TECHNIQUES

LESSON 9: INTRODUCTION TO MIXING

What mixing is and why it matters



LESSON 10: EQ & FREQUENCY BALANCE

 How to shape sounds using equalization



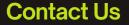


LESSON 11: COMPRESSION & DYNAMICS CONTROL

Understanding compression and limiting

JJ LESSON 12: REVERB, DELAY & EFFECTS PROCESSING

> ADDING SPACE AND DEPTH TO A MIX



8076911813





LESSON 13: PANNING & STEREO IMAGING

Placing elements in the stereo field

LESSON14: MIXING WORKFLOW& TECHNIQUES

Step-by-step guide to mixing a track







Contact Us

AWARD WINNING MUSIC ACADEMY 8076911813

MODULE 4: MASTERING & FINALIZATION

LESSON 15:
INTRODUCTION TO
MASTERING



8076911813



www.MUSICGYAN.com

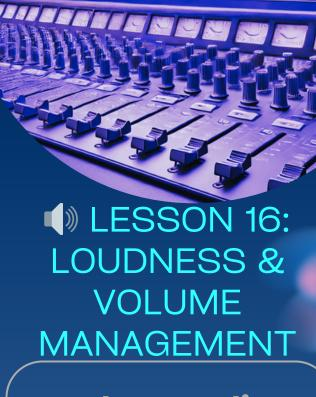


SAVIOUR PARK MOHAN










LOUDNESS & VOLUME MANAGEMENT

Understanding LUFS and RMS levels



☐ LESSON 17: STEREO WIDENING & ENHANCEMENTS

Techniques to enhance stereo width



Lesson 18: Exporting & File Formats







Join the Best Institute for a Bright Future!

LESSON 19: SONGWRITING & CREATIVE WORKFLOW

Overcoming writer's block & creative techniques





LESSON 20:
RECORDING & VOCAL
PROCESSING

MICROPHONE
TECHNIQUES & VOCAL
MIXING

LESSON 21: ADVANCED SOUND DESIGN


CREATING UNIQUE SOUNDS WITH SYNTHESIS

MUSIC Gyan

LESSON 22: MUSIC BUSINESS & COPYRIGHTS


Understanding royalties and publishing





Lesson 23 Live Performance & DJing Basics

Introduction to live sets & performance techniques



LESSON 24: FINAL PROJECT & PORTFOLIO BUILDING

At the end of this course, students will receive a MusicGyan certification and have a complete portfolio of their own productions.

Join Us Today!

MUSIC INSTITUTE -