
SUDOKU 4x4 FOR KIDS CUT & PASTE

AGE: 3-8



FRUITS

SUDOKU 4 x 4 FOR CHILDREN CUT & PASTE


FRUITS

IT BELONGS TO: _____

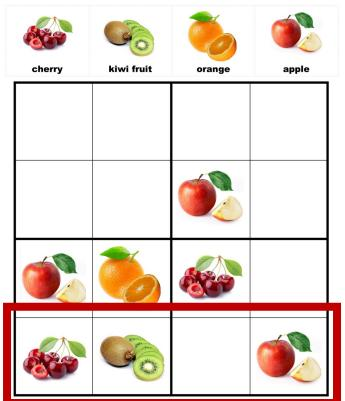
How to solve?

Step 1.

Look at this little box 2x2. The missing fruit is an apple. Now you can paste cutted apple in the right box.




Fruits on this page:



Step 2.

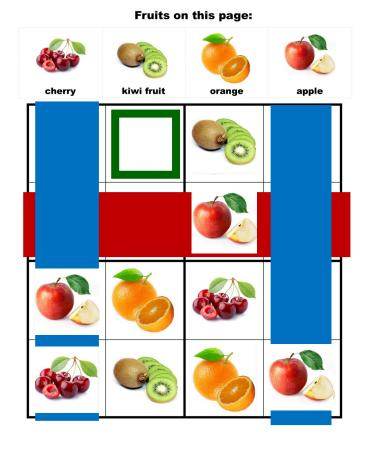
Look at this row. The missing fruit here is an orange. Now you can paste cutted orange in the right box.




Step 3.

Look at this column. The missing fruit here is kiwi fruit. Now you can paste cutted kiwi fruit in the right box.

Step 4. You can mark the boxes where you can no longer place any more apples (you know where they are in each remaining row and each remaining column). Then, you will see only one correct box where you can place the last cutted apple.






Step 5.

Now you can solve the Sudoku using right methods from steps 1-4.

Solved sudoku:



Fruits on this page:






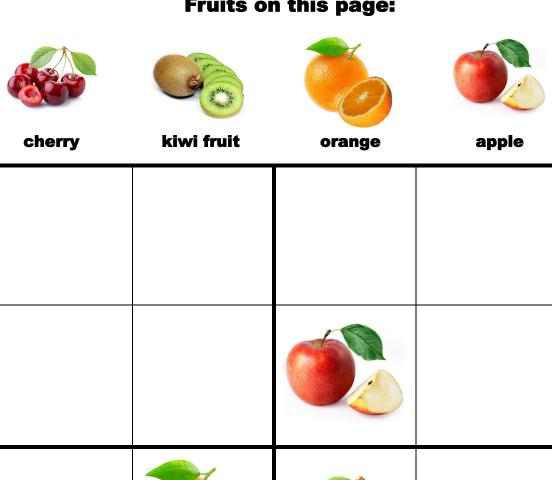





guava lychee starfruit chokeberry

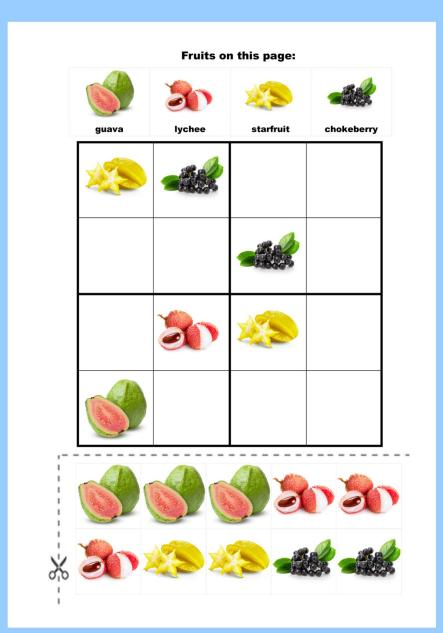












What's Inside?

- Easy 4x4 Sudoku simple grids perfect for beginners.
- Cut and paste activities instead of writing, kids place stickers or cut-out pieces!
- ✓ 48 different fruits learn new words while solving puzzles.
- Improves concentration, memory, and hand-eye coordination.
- Colorful illustrations and engaging tasks that encourage learning.

Who is this book for?

- 侾 Children aged 3-8 years old.
- Preschoolers and kids who haven't learned to write numbers yet.
- Parents and teachers looking for educational puzzle books.

Learning Through Play!





nb-teacher.com







facebook.



