

PRINCIPLES OF ISLAM





that none is worthy of worship except Allah and Prophet Muhammad is is the Messenger of Allah.



After declaring the Shahadah we must

Seek Knowledge. Love Allah & Prophet more than anyone in this world.

Be honest and truthful.



Be sincere and obedient.



Do we love Allah & Prophet more than anyone?

Are we sincere to Allah?

Do you share everything with Allah?

How do you talk with Allah?

Is Allah your best friend?

Have you thanked Allah?

Do you remember Allah in every action that you do?

Do you follow the character of Prophet وسينية

Will you teach others about Allah?

Do you remember the shahadah everyday before you start your day?









Muhammadur Rasoolullah

Craft time!



Place your hand on the paper and draw your hand.

Cut the hand and stick all the fingers except the index finger.



The bond between you & Allah



Salah is the second pillar of Islam.

The most important pillar of Islam after the Shahadah (testimony) of Faith.

The Prayer is a link between the servant and his Lord.



"And seek help in patience and As-Salah (the prayer) and truly, it is extremely heavy and hard except for *Al-Khashiin* (i.e., the true believers in Allah)"

(Al Qur'an 2:45)

STEPS OF WUDHU' (ABLUTION)

Intention: The intention is in the heart. Uttering the intention is an innovation

Say Bismillaah



Wash the right hand till the wrist, 3 times. Then do the same without the left hand.



Sniff water into nose.
Use your right hand to
cup water and inhale it
into your nose and blow
out three times.

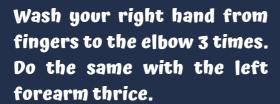


Use your right hand to cup water into your mouth and gargle well and spit. Do it three times.



Wash your face three times.







Using your wet hands, gently wipe the entire head once, from the forehead to the back of the head. This is called "Masah".



Wipe your ears inside and out. Do it once.



Wash your right foot till the ankle thrice. Make sure that the water goes in between the toes. Do the same for the left foot thrice.

Activity time



Cut the parts and stick them in the right order of doing Wudu in the space given in the next page.





Steps of As Salah



Stand (facing the qiblah) and raise your hands up next to your ears and shoulders, then say Allāhu Akbar (Allah is the greatest).



Raise hands till ears (or shoulders) and say "Allahu Akbar" and bend down. Keep your back and neck as straight as possible and your palm and fingers over the knees. Keep your eyes focused on the ground in front of you and say, Subhanna Rabbiyal Adheem three times.



Place your right hand over your left hand over your chest or navel or in between both. Keep your eyes focused on the ground.
Recite opening dua, seek refuge in Allah from Shaitan and recite Surah Al Fatihah and any other Surah.



Stand back (raise from ruku). While rising up recite Samiallahu liman Hamidah with your hands raised till ears or shoulder.



After standing up, keep arms
by side and recite Rabbana
Walakal Hamd (Our Lord, all
praise is for you).



Say Allahu Akbar and prostrate. Place your head, knees, toes and hands on the floor and make sure that your forehead and nose touch the ground. Forearms should not be on the floor. Your fingers should be together. This position is called "sajdah."

Say Subhanna Rabbiyal A'laa (Glorious is my Lord, the most High) three times.



Rise from sajdah saying Allahu Akbar and sit on your knees. Place your left foot from ball to heel on the floor. Your right foot toes' should be on the floor. Place your hands flat on your knees. Recite Rabbi-ghfirlee twice (O My Lord, forgive me).



Return to sajdah saying Allahu Akbar. In sajdah, say Subhanna Rabbiyal a'laa three times.

Then stand up saying Allahu Akbar. One rakat is completed.



In every second rak'ah, after the second Sajdah, sit on your knee again and raise the index finger of right hand and recite the Tashahhud. In the final rakat, recite the Tashuhhud and Durood.



Finish the prayer with Tasleem.
After the Tashuhhud, Durood, and any du'a you wish to recite, end the prayer by turning your head to the right and saying, Assalamu alaykum wa Rahmatullah.



Turn your head to the left and say, Assalamu alaykum wa Rahmatullah.

Benefits of Salah

The Prayer is a means of support and assistance in times of distress and grief. And it prevents one from evil and shameful deeds.

Wipes away sins and expiates evil deeds.

Helps us to get closer to Allah.





Activity time



Take a foam sheet and cut it into circles and numbers. Make a clock representing the time of each Salah.



The month of mercy



It's fard (obligatory) upon Muslims to fast in the month of Ramadan.

Who should fast?

Every adult, healthy, non travelling Muslim should fast.



Fasting

The 4th pillar of Islam

FASTING (SAWM OR SIYAM)

Literal meaning:
REFRAIN OR
ABSTAIN FROM



ABSTAINING FROM FOOD AND

DRINK AND

OTHER ACTS MENTIONED IN THE DIVINE LAW DURING THE DAY IN THE PRESCRIBED WAY.





Timing for fasting

From when to when?



From Dawn to Sunset

A fasting person should have the intention to fast (shouldn't be said aloud) before starting the fast. The fasting person will eat the pre dawn meal before Fajr Azaan and will be fasting till time of Sunset.





Deeds to do while fasting

Help your mom in household works especially in cooking.





Read Qur'an more often and act according to its teachings.



Pray more.



Ask your family members and elders if they need help and try to help them.



Abstain from talking unnecessarily and do more dhikr of Allah.

gubhanallah

What happens when we fast?

Fasting is a means of making us to appreciate and give thanks for the blessings.







Fasting makes us to have compassion and empathy towards the poor,






Fasting is a means of giving up haram things, because if a person can give up halal things in order to please Allaah and for fear of His painful torment then this makes him to leave his haram habits too.



We become more conscious of Allah.


Wall hanging diy

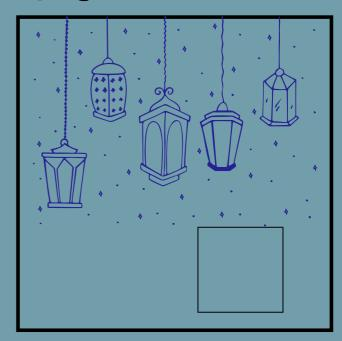
All you need is some card sheet, paints and a thread.







Count it!
















Lantern diy





The third pillar from the pillars of Islam.

Muslims are duty bound to deliver it to those who deserve it.



"And perform As-Salât (Iqâmat-as-Salât), and give Zakât and obey the Messenger (Muhammad صلى الله عليه that you may receive mercy (from Allâh)".

[Surah Al-Nur, 24: 56]

Who has to be given Zakat?





4. Those who have been inclined (towards Islam)







3. Those who collect Zakat 5. Slaves





Who has to be given Zakat?



6. For those who are in debt.

7. For Allah's cause (those who fight for Allah's sake and to those who seek islamic knowledge for Allah's sake)*

8. Wayfarers (travellers who are cut off from everything and have no money).



*Majmoo' Fataawa Ibn 'Uthaymeen, 337-338. Fataawa al-Lajnah al-Daa'imah, 10/17. Al-Mawsoo'ah al-Fiqhiyyah, 28/337.



When to give?

Zakat is due on wealth if it reaches the Nisab and one full Hijri year has passed (from when it reached the nisaab). The person has to give 2.5% of what he own.



What is Nisab?

If someone have this limit for one Hijri year, then it's obligatory upon them to give Zakat .

Upon which we have to give Zakat?






Silver



Grains (Rice, wheat, barley, millets and other cereals)



Grazing animals


Activity time



Make a pizza using cardboard and colour papers and cut it.

Divide the pizza according to the Zakat calculation.

Time to save!



Let's make a piggy bank



Take a jar and paint it as you wish.



Make a hole to put the coins.




Start saving.

The final pillar of Islam and has to be performed atleast once in lifetime.

And Hajj to Allah's Sacred House is an obligatory duty that is owed to Allah by those who have the ability to make their way there. And whoever rejects the obligation of the Hajj, then Allah has no need of him or any of the creation.

Al Qur'an [3:97]



How to perform Hajj?



Reciting the Talbiyah.

Performing Tawaf.

Going to Mina.

Going to A'rafah.

Going to Muzdalifah.

Stoning the Jamarat.

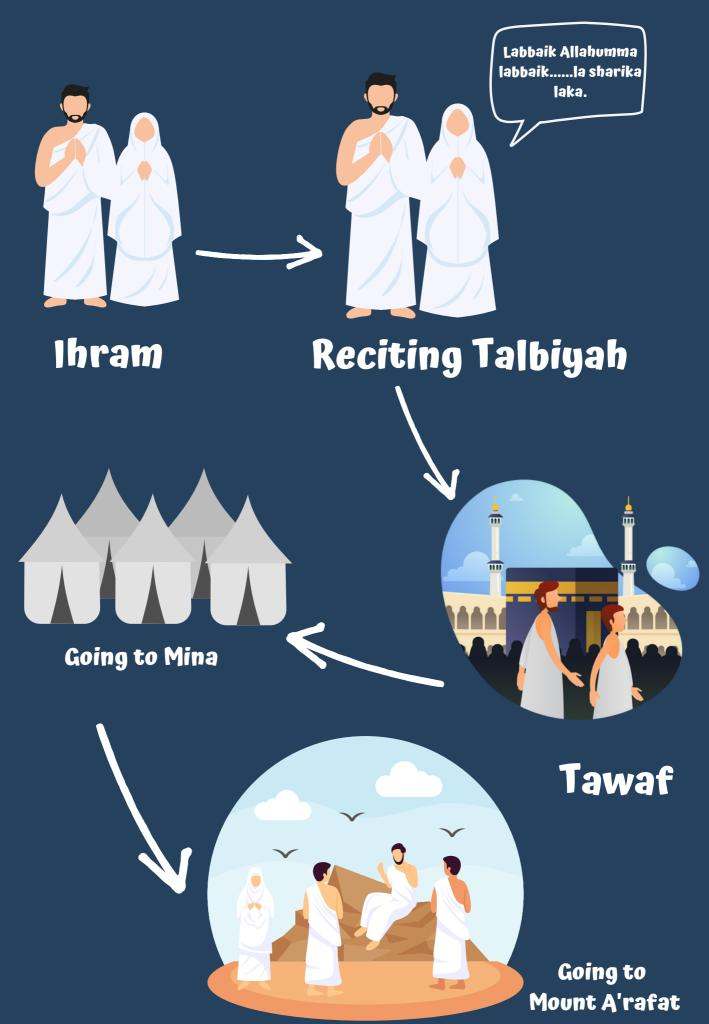
Sacrificing an animal.

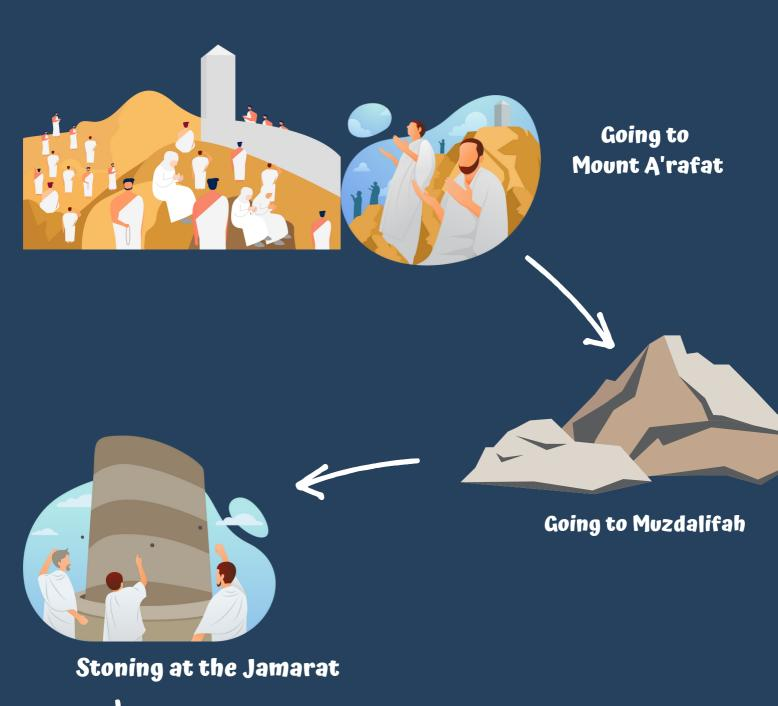
Shaving of the head.

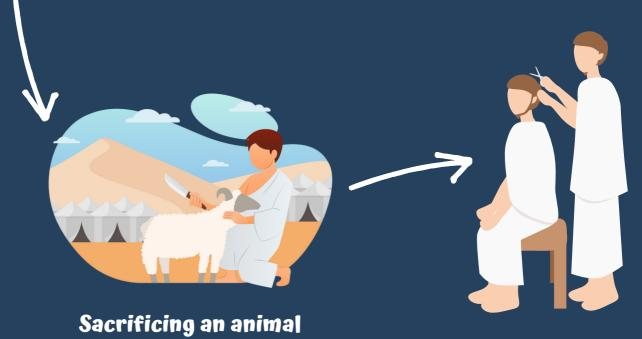
Farewell Tawaf.

Sa'y.

🦰 Coming out of Ihram.







Shaving the hair



Shaving the hair



Farewell Tawaf



Mount Safa

Mount Marwa

Sa'y



/

Coming out of Ihram

Team project



Take a box and paint it black and use glittering tapes for the borders and perform the Hajj steps.