

6M*5M/30-SQM

Variations —

Built-up: 1 Side Open / 2 Sides Open / 3 Sides Open

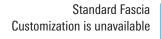
Bare Stand: Floor Space Only

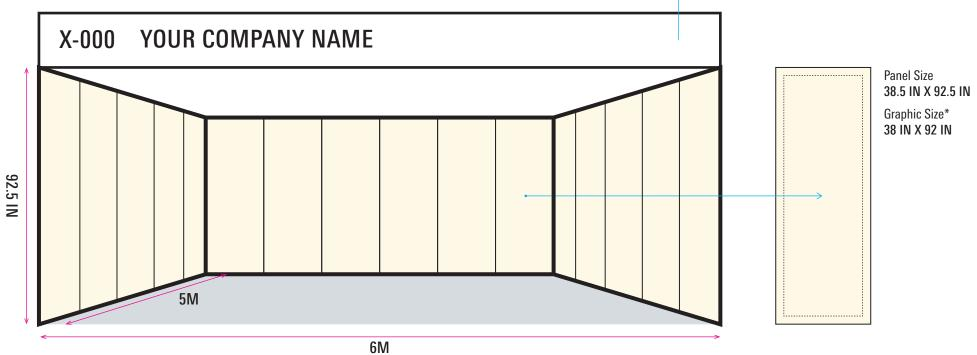
For additional information: T +91 98480 33333, E mail@aquaexindia.com

ONE SIDE OPEN

6M*5M / 30-SQM SHELL SCHEME

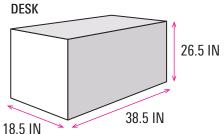






- Pre-built framework or shell structure
- Include a fascia board with the exhibitor's company name
- Comes with carpeting, lighting, and electrical outlets
- Include furniture and signage options
- Allows for easier customization and branding



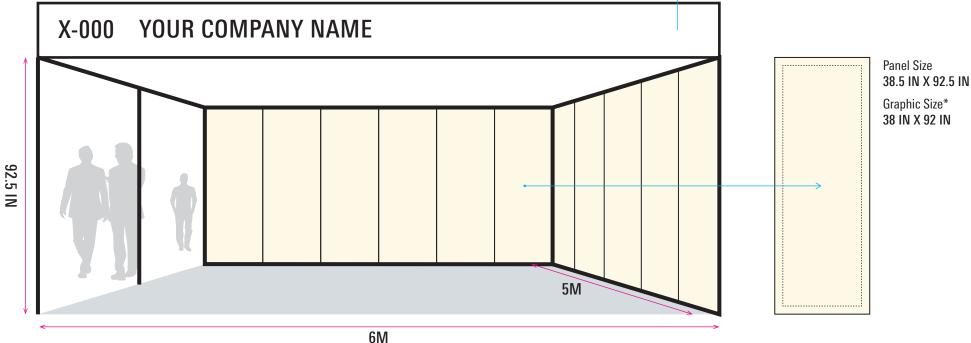


TWO SIDES OPEN—LEFT

6M*5M / 30-SQM SHELL SCHEME

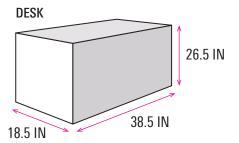


Standard Fascia Customization is unavailable



- Pre-built framework or shell structure
- Include a fascia board with the exhibitor's company name
- Comes with carpeting, lighting, and electrical outlets
- Include furniture and signage options
- Allows for easier customization and branding



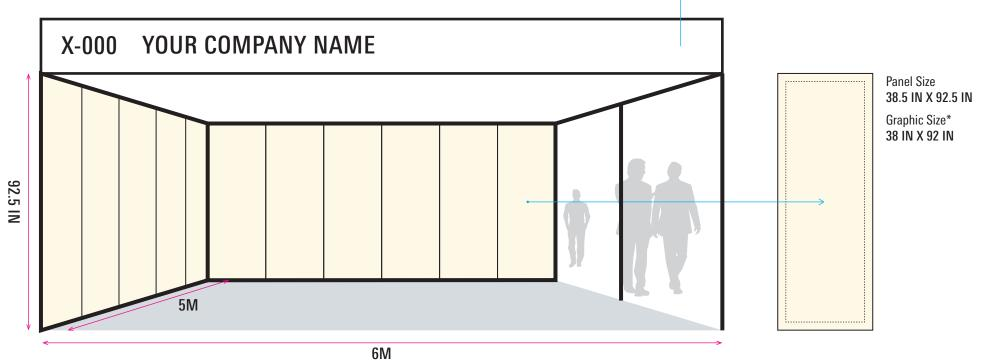


TWO SIDES OPEN—RIGHT

6M*5M / 30-SQM SHELL SCHEME

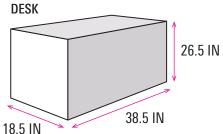


Standard Fascia Customization is unavailable



- Pre-built framework or shell structure
- Include a fascia board with the exhibitor's company name
- Comes with carpeting, lighting, and electrical outlets
- Include furniture and signage options
- Allows for easier customization and branding

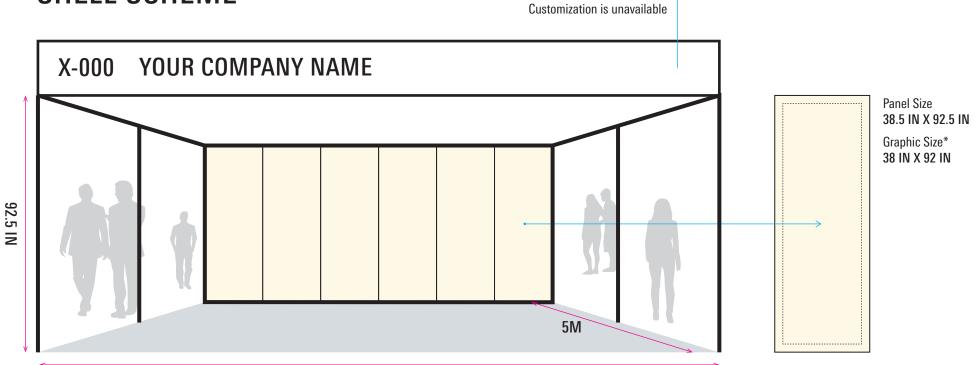




THREE SIDES OPEN

6M*5M / 30-SQM SHELL SCHEME



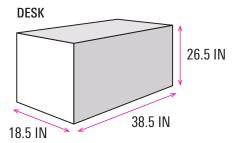


6M

- Pre-built framework or shell structure
- Include a fascia board with the exhibitor's company name
- Comes with carpeting, lighting, and electrical outlets
- Include furniture and signage options
- Allows for easier customization and branding



Standard Fascia



BARE STAND (BESPOKE EXHIBITION SPACE)

6M*5M / 30-SQM RAW SCHEME

Bare space or raw scheme refers to an empty area rented for creating an exhibition stand. Such spaces offer the flexibility to construct a unique stand, whether it's a pre-made or custom design. To facilitate the planning and construction of your stand, consider engaging an exhibition stand design company. Raw spaces provide a canvas for exploring diverse ideas for your stand design.

To maintain uniformity in display and appearance of the entire exhibition and to ensure proper presentation of all exhibits, Exhibitors are advised to strictly follow the guidelines for stand construction, decoration & display specified as mentioned:

- 1. Exhibitors selected for raw/bare space will receive floor markings for their booked area, but they are responsible for constructing partition walls themselves.
- 2. A Minimum of 35% of the total space should be left open for free movement of visitors.
- 3. All sides of the stand should be properly finished and painted, particularly the partition on the side of the neighbouring stand. Exhibitor is advised to construct side partitions in mutual agreement with the neighbours.

Additional electricity fees will apply to all custom-built stands, with the total usage calculated at the conclusion of the event.



