



CREATIVE FLOORING IDEAS FOR EVERY ROOM IN YOUR HOME



ABOUT US




Floors To Your Door

Floors To Your Door LLC is a trusted and specialized floor covering dealer, offering a wide range of residential and commercial flooring options.

With our expertise in carpet, hardwood, laminate, vinyl planks, and tiles, we are committed to helping you find the perfect flooring solution for your space

Our team of professionals is dedicated to providing exceptional service and ensuring customer satisfaction.



CREATIVE FLOORING IDEAS FOR EVERY ROOM IN YOUR HOME

Are you looking to transform your living space with beautiful and innovative flooring ideas?

Look no further!

Floors To Your Door is here to help you create the perfect ambiance in every room of your home.

In this guide, we will provide you with practical and actionable tips to help you enhance the beauty and functionality of your home through creative flooring choices.

Whether you're looking to revamp your living room, kitchen, bedroom, or any other room, this guide will inspire you with innovative ideas and provide step-by-step instructions to transform your space.

WHAT YOU'LL FIND IN "CREATIVE FLOORING IDEAS FOR EVERY ROOM IN YOUR HOME"

Expert Advice

Our guide is filled with expert advice from our team of flooring specialists. We share our knowledge and insights to help you make informed decisions about your flooring choices.

Room-by-Room Inspiration

Discover creative flooring ideas for every room in your home. From cozy carpets for your living room to sleek hardwood for your kitchen, we've got you covered. **Design Tips**

Learn how to choose the right flooring to complement your existing decor and create a cohesive look throughout your home. We provide design tips and tricks to help you achieve the desired aesthetic.

Don't miss out on this valuable resource! Take the first step towards transforming your living space.



WHY FLOORING MATTERS

The right flooring can completely **transform the look and feel of a room.**

It sets the foundation for your interior design and plays a crucial role in creating a welcoming and functional space.

Whether you prefer the warmth of hardwood, the durability of laminate, or the versatility of vinyl, choosing the right flooring is essential to achieving the desired aesthetic and functionality for each room in your home.

FLOORING IDEAS PER ROOM



LIVING ROOM

Create a cozy atmosphere with plush **carpeting or luxurious hardwood floors.**

Incorporate **area rugs** to add texture and define different seating areas.

Consider installing a statement floor, such as patterned tiles or unique wood designs, to make a bold statement.



KITCHEN

Opt for durable and easyto-clean flooring options like **vinyl**, **tile**, **or laminate**.

Experiment with different patterns and colors to add visual interest.

Consider waterproof flooring for added protection for added protection against spills and moisture.

BEDROOM

Create a serene and comfortable ambiance with soft carpeting or hardwood floors.

Consider underfloor heating for added warmth and luxury.

Choose flooring that complements your bedroom decor and personal style.



BATHROOM

Select moisture-resistant flooring options like **vinyl or tile.**

Consider **textured tiles** for added safety and slip resistance.

Choose flooring that complements your bathroom fixtures and enhances the overall aesthetic.





HOME OFFICE

Opt for durable and low-maintenance flooring options like **laminate or hardwood.**

Consider **sound-absorbing materials** to reduce noise in your workspace.

Choose flooring that promotes productivity and reflects your personal style.



DINING ROOM

Choose flooring that can withstand spills and stains, such as hardwood or laminate.

rug to define the dining area and protect the floor.

Select flooring that complements your dining room furniture and creates a cohesive look.

ENTRYWAY

Opt for durable and easyto-clean flooring options like **tile or vinyl.**

Consider adding a **doormat or rug** to trap
dirt and protect the floor.

Choose flooring that makes a strong first impression and sets the tone for your home.





Checklist for Choosing the Right Flooring

Determine your budget and prioritize your flooring needs.
Consider the room's function, foot traffic, and maintenance requirements.
Research different flooring materials and their pros and cons.
Take into account your personal style and the overall aesthetic of your home.
Seek professional advice and compare quotes from reputable flooring suppliers.



STEP-BY-STEP INSTALLATION GUIDE

No need to stress, we've got it handled!

Just give us a call!



Congratulations!

You now have the key to transforming your space with creative flooring ideas for every room in your home.

However, instead of formal training, we aim to inspire and encourage you to consider us when upgrading your floors. This valuable resource is just the beginning of your journey.

By engaging with these ideas, you'll gain the confidence and expertise to transform your space into a beautiful and functional environment that reflects your personal style.

Whether you're looking to update your living room, revamp your kitchen, or create a cozy retreat in your bedroom, these creative flooring ideas will help you achieve your vision.



Don't miss out on the opportunity to elevate your space transformation.

Consider us when you decide to upgrade your floors. Let's embark on this exciting journey together!

Contact Us:

+1 510-894-2325

info@floorstoyourdoorfremont.com floorstoyourdoorfremont.com